

WORKING AT HEIGHT TECHNICAL GUIDE



CONTENTS

Introduction	3
Legislation	4
Common Causes of Accidents	5
Best Practice	6
Working at Height - Hierarchy	8
Secondary Guarding	10
Telematics And Access Control	13
Personal Protective Equipment	14
EQSS Overwatch	15
Sunbelt Rentals Training Solutions	16
IPAF	18
PASMA	20
Low Level Access	22
Vertical Masts	34
Scissor Lifts	42
Boom Lifts	80
Tracked Access	114
Accessories	122
Primary Powered Access Depots	124
Rental Products and	

The equipment specifications in the guide are generic across a range of products and exact specifications may vary per model. Please contact our Hire Desk, Sales Team or refer to the OEM Operators Manuals should you require specific details.

126



Our Planet is our commitment.

A blueprint for a bright, sustainable future.

No ifs, buts, or maybes.

An action plan that is being actioned right now.

Sunbelt Rentals is leading from the front.

Investing in new low and zero carbon technologies today.

Driven by our commitment to reduce our carbon footprint by 2030.

Supporting local communities every day.

Creating jobs and investing in new skills.

To create positive change for generations to come.

Taking responsibility for our actions today and tomorrow.

Doing the right thing. Because it's the right thing to do.

For our customers, for our people. For our communities, for our planet.

sunbeltrentals.co.uk/ourplanet

To help you identify our green and sustainable equipment we have created these symbols to highlight the key environmental benefits.





INTRODUCTION

Working at height remains one of the biggest causes of fatalities and major injuries. Common cases include falls from ladders and through fragile surfaces. Work at height means work in any place where a person could fall a distance likely to cause personal injury if there aren't any precautions in place.

It's important that employers and those in control of any working of height activity, ensure the correct work is planned, supervised and carried out by competent people. This includes using the right type of equipment for working at height.

At Sunbelt Rentals, we've got all the equipment you need for working at height safely. From Podiums and Alloy Towers to Low Level Access, Scissor Lifts and Boom Lifts.

You need it? We've got it.



Managed Solutions

LEGISLATION

Work at Height Regulations 2005

The purpose of the Work at Height Regulations 2005 (WAHR) is to prevent death and injury caused by a fall from height. The Regulations apply to you if you are an employer or you control work at height. This could include facilities managers or building owners who may contract others to work at height.

The first step is for employers and those in control to assess the risks first. Factors to weigh up include the height of the task, the duration and frequency. As well as the condition of the surface being worked on. There will also be low risk situations where Risk Assessment tells you no extra precautions are needed.

The law says you must make sure:

- all work at height is planned and organised
- those involved in work at height are competent
- the risks from work at height are assessed, and appropriate work equipment is used
- the risks of working on or near fragile surfaces are managed properly
- the equipment used for work at height is inspected and maintained

The Health & Safety Executive (HSE) has guidance online to help you comply with the Work at Height Regulations 2005.

Refer to www.hse.gov.uk/work-atheight/index.htm for more details.



COMMON CAUSES OF ACCIDENTS

Roof work can be high risk if not adequately managed. Especially falls from roofs and through fragile roofs and roof lights which are some of the most common causes of workplace death and serious injury.

These accidents can occur in the construction sector, as well as on the roofs of factories, warehouses and farm buildings when roof repair work or cleaning is being carried out.


BEST PRACTICE


How do you decide if someone is 'competent' to work at height?

Those working at height should have the relevant skills, knowledge and experience. If they're being trained, they should always work under the supervision of someone competent. If low risk, short duration (less than 30 minutes) tasks are being carried out using using low level access, it may simply be a case of making sure that employees receive instruction on how to use the equipment safely and appropriate training. Training often takes place on the job, it doesn't always take place in the classroom.

What can you do to protect people?

Always consider measures that protect everyone at risk (collective protection) before measures that only protect the individual (personal protection). Collective protection is equipment that doesn't require the person working at height to act to be effective, such as a guard rail. Personal protection is equipment that requires the individual to act to be effective. For example, putting on a safety harness correctly and connecting it to an anchor point with a lanyard.





What do you need to consider when planning work at height?

Consider if bad weather conditions could compromise safety

- Check that the place where work at height is being undertaken is safe - every single time before work is carried out
- Stop materials or objects from falling. If it isn't practical to prevent objects falling, make sure that suitable measures are taken to avoid any injuries, such as exclusion zones.
- Store materials and objects safely so they won't cause injury if they are disturbed or collapse
- Plan for emergencies and rescue

The hirer should always ensure that emergency recovery is adequately planned and recovery drills are regularly practiced.

How do you make sure equipment is in good condition?

Any equipment used for working at height must be assembled or installed according to the manufacturer's instructions and in keeping with industry guidelines. At Sunbelt Rentals, we inspect and maintain our equipment after every single hire. Making it as safe as it possibly can be.

WORKING AT HEIGHT REGULATIONS - HIERARCHY

Can you AVOID working at height in the first place? If NO. go to PREVENT

Can you PREVENT a fall from occurring? If NO, go to MINIMISE

Do as much work as possible from You can do this by: the around.

Some practical examples include:

- using extendable tools from ground level to remove the need to climb a ladder
- installing cables at ground level
- lowering a lighting mast to around level
- ground level assembly of edge protection

- using an existing place of work that is already safe, eg a non-fragile roof with a permanent perimeter guard rail or, if not
- using work equipment to prevent people from falling

Some practical examples of collective protection when using an existing place of work:

a concrete flat roof with existing edge protection, or guarded mezzanine floor, or plant or machinery with fixed quard rails around it

Some practical examples of collective protection using work equipment to prevent a fall:

- mobile elevating work platforms (MFWPs) such as scissor lifts
- tower scaffolds
- scaffolds

An example of personal protection using work equipment to prevent a fall:

 using a work restraint (travel restriction) system that prevents a worker getting into a fall position

Can you MINIMISE the distance and/or consequence of a fall?

Using ladders and stepladders

If the risk of a person falling remains, you must take sufficient measures to minimise the distance and/or consequences of a fall.

Practical examples of collective protection using work equipment to minimise the distance and consequences of a fall:

safety nets and soft landing systems, eg air bags, installed close to the level of the work

An example of personal protection used to minimise the distance and consequences of a fall:

- individual rope access, eq working on a building façade
- fall-arrest system using a high anchor point

For tasks of low risk and short duration, ladders and stepladders can be a sensible and practical option.

If your risk assessment determines it is correct to use a ladder, you should further MINIMISE the risk by making sure workers:

- use the right type of ladder for the job
- are competent (you can provide adequate training and/or supervision to help)
- use the equipment provided safely and follow a safe system of work
- are fully aware of the risks and measures to help control them

Follow HSE guidance on safe use of ladders and stepladders at www.hse.gov.uk/work-at-height/ index.htm

For each step, consider what is reasonably practicable and use 'collective protection' before 'personal protection'

SECONDARY GUARDING

Secondary Guarding products are designed to, (in most instances) stop the MEWP should the operator come in contact with an obstruction and the MEWP controls.

Once stopped the operator can reset if able, or if they are incapacitated ground personnel will be alerted via flashing beacon/s and audible alarm/s. In this scenario the ground controls can be used to rescue the operative.

Secondary guarding is available across our range of Booms. If you require it as standard please specify at time of hiring.





TELEMATICS AND ACCESS CONTROL

Access Control systems prevent the unauthorised use of MEWPs on site giving you, the hirer, peace of mind that your assets will be ready for work when needed. Access Control allows you to grant access for each operator via a PIN number or RFID card.

This process allows you to confirm the operator is trained and competent to use the asset before access is granted. This improves safety by reducing the risk of unauthorised use by untrained or unauthorised operatives.

It also reduces the risk of theft.

The supporting telemetry system also delivers data directly into the site office via our Command Centre. In Command Centre you can manage your sustainability metrics, see the location of your assets and view reports on product utilisation giving you total control of your powered access fleet.

This product falls under our standard data protection governance, for more information please get in touch with your account manager.

Email: accesscontrol@sunbeltrentals.co.uk

PERSONAL PROTECTIVE EQUIPMENT

Sunbelt Rentals is committed to safety systems, policies, and procedures and that's why we provide appropriate PPE for every department. From head protection to safety footwear we strive to avoid incidents, injuries, and illnesses at all times.

By strictly following safety guidelines, operators contribute to a secure working environment. A safety-focused approach not only ensures compliance with regulations but also significantly minimises the risk of potential accidents and injuries. We're committed to supporting our customers with safe working at height which is why we provide a full range of personal protective equipment such as:



- Lanyards
- Head protection
- Eye protections
- Hand protection
- Hi-Vis clothing
- - · · ·
- Ear protection
- Safety footwear



The Overwatch system was specifically engineered to enhance safety for scissor lift operators by offering anti-entrapment protection. By employing a LIDAR sensor, OverWatch continuously monitors the operator's position and movements, synchronising this data with the machine's direction.

In the event of abrupt or unsafe movements, the system triggers an immediate halt to the scissor lift, mitigating potential risks. Notably, the system maintains an audit trail, recording crucial information through a secure WiFi link, ensuring comprehensive documentation for analysis and review. This innovative approach aims to provide a robust layer of protection and accountability in scissor lift operations.





SUNBELT RENTALS TRAINING SOLUTIONS

Sunbelt Rentals has over 80 years of equipment rental experience, where safety is our priority, and this deep cultural value is embedded within our world-class training delivery.

We offer a range of courses independently approved by the International Powered Access Federation (IPAF) and the Prefabricated Access Suppliers' and Manufacturers' Association (PASMA). We deliver training to thousands of individuals every year and we're proud to be an accredited IPAF and PASMA training provider. We have training centres all around the UK and we can also deliver training online or on site to suit your exact needs.

The courses on offer include:

- IPAF MEWPs Operator Training
- IPAF Harness Awareness. User, and Inspection
- IPAF Push Around Vertical (PAV)
- IPAF PAL+ Advanced Operator
- IPAF MEWPs for Managers
- PASMA Towers for Users
- PASMA Towers for Managers
- PASMA Low Level Access
- PASMA Work at Height

To book a course or to find out more information, give the Sunbelt Rentals Training team a call on 0300 373 3373, email

trainingservices@sunbeltrentals.co.uk www.sunbeltrentals.co.uk









IPAF

IPAF promotes the safe and effective use of powered access equipment worldwide. Providing technical advice, influencing legislation, safety, and training.

IPAF has a number of training categories.





To book a course or to find out more information: Call: **0300 373 3373**

Email: trainingservices@sunbeltrentals.co.uk www.sunbeltrentals.co.uk



TOWERS AND PLATFORMS

We also offer a range of access equipment to help you work safely at height.

Our range of Towers and Podiums are perfect for essential repairs, maintenance and installation tasks where you need safe and simple low level access.

Our Podiums are easy to assemble by just one person and enable you to safely complete work at a range of heights up to 3.3m.

Our Pop-up Towers are easy to manoeuvre and require no assembly, enabling the user to quickly reach heights of over 3m.



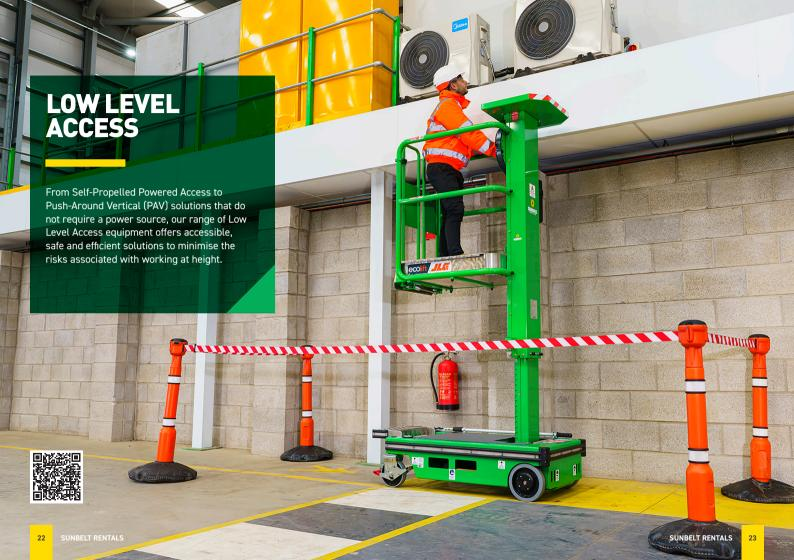
PASMA

Founded in 1974, the Prefabricated Access Suppliers' and Manufacturers' Association (PASMA), is the recognised focus and authority for mobile access towers.

The association governs the industry-standard training for mobile access towers, ensuring compliance with Work at Height Regulations. The PASMA certificate and ID card serve as essential proof of competence. Furthermore, it plays a crucial role in shaping and advancing standards for the construction, use, inspection, and maintenance of mobile access towers.







PECO LIFT Working Height 3.5m

Make	JLG
Model	Peco Lift
Working Height	3.5m
Platform Height	1.5m
Width	0.7m
Closed Height	1.55m

Closed Length	0.98m
Platform Area	0.72m x 0.60m
Safe Working Load	150kg
Weight	180kg
Power Source	Manual

- Push Around Vertical
- Battery free, power free, oil free
- Simply turn handle to elevate
- Indoor only



IQ LIFT PRO 7 ACTIVE Working Height 4.1m

Make	Pop-Up Products
Model	IQ Lift
Working Height	4.1m
Platform Height	2.1m
Width	0.7m
Closed Height	1.68m

Closed Length	1.2m
Platform Area	0.68m x 0.59m
Safe Working Load	125kg
Weight	274kg
Power Source	Manual

- Lightweight and manoeuvrable
- Low entry into platform
- Quick and smooth elevation
- Battery free, hydraulics free



ECO LIFT Working Height 4.2m

Make	JLG	Closed Length	1.28
Model	Eco Lift	Platform Area	0.85
Working Height	4.2m	Safe Working	150
Platform Height	2.2m	Load	
Width	0.74m	Weight	305
	0.74111	Power	Mar
Closed Height	1.95m	Source	

1.28m
0.85m x 0.64m
150kg
305kg
Manual

- Push Around Vertical
- Battery free, power free, oil free
- Simply turn handle to elevate
- Indoor only

01543 364121 | enquiries@sunbeltrentals.co.uk | sunbeltrentals.co.uk



PUSH 8 PRO Working Height 4.43m

Make	Pop-Up
Model	Push 8 Pro
Working Height	4.43m
Platform Height	2.43m
Width	0.76m
Closed Height	1.67m

	Closed Length	1.23m
	Platform Area	0.51m x 1.09m
-	Safe Working Load	240kg
	Weight	331kg
-	Power Source	Electric

- Push Around Vertical
- Indoor only
- Emergency lowering lever
- Lightweight and compact



Working Height 4.5m

Make	Pop-Up Products
Model	Pop-Up+
Working Height	4.5m
Platform Height	2.5m
Width	0.7m
Closed Height	1.8m

01543 364121 enquiries@sunbeltrentals.co.uk sunbeltrentals.co.uk

Closed Length	1.2m
Platform Area	1.01m x 0.52m
Safe Working _oad	240kg
Weight	343kg
Power Source	Electric

- Push Around Vertical
- Easy to manoeuvre
- Indoor only



NANO Working Height 4.5m

Make	JLG
Model	Nano
Working Height	4.5m
Platform Height	2.5m
Width	0.75m
Closed Height	1.56m

	Closed Length	1.2m
	Platform Area	1m x 0.73m
	Safe Working Load	200kg
_	Weight	285kg
	Power Source	Electric

- Push Around Vertical
- Indoor only
- Easy to manoeuvre





NANO SP/NANO SP+ Working Height 4.5m

Make	JLG
Model	Nano SP
Working Height	4.5m
Platform Height	2.5m
Width	0.75m
Closed Height	1.59m
Closed Length	1.22m

Platform Area	1m x 0.73m
eck Extension	SP 0.5m/ SP+ 1m
Safe Vorking .oad	200kg
Veight	SP 500kg/ SP+ 540kg
Power	Electric

- Self Propelled
- 1.195m x 0.75m working footprint
- Wind rated
- The Nano SP+ provides extra deck extension





PRO 10 IQ Working Height 5m

Make	Pop-Up Products
Model	Pro 10 IQ
Working Height	5m
Platform Height	3m
Width	0.76m
Closed Height	1.8m

	Closed Length	1.2m
	Platform Area	1.04m x 0.52m
-	Safe Working Load	240kg
	Weight	394kg
	Power Source	Electric

- Push Around Vertical
- Indoor only
- Passes through a standard doorway





SUNBELT RENTALS SUNBELT RENTALS SUNBELT RENTALS 31

POWER TOWER Working Height 5.1m

Make	JLG
Model	Power Tower
Working Height	5.1m
Platform Height	3.1m
Width	0.78m
Closed Height	1.85m

Closed Length	1.6m
Platform Area	1.52 x 0.75m
Safe Working Load	250kg
Weight	312kg
Power Source	Electric

- Push Around Vertical
- Passes through single doorways
- Large 1m x 0.73m platform size gives the user more room to work
- Indoor use





Dingli 0607A Working Height 5.9m

Make	Dingli
Model	0607A
Working Height	5.9m
Platform Height	3.9m
Width	0.76m
Closed Height	1.8m

	Closed Length	1.2m
	Platform Area	1.04m x 0.52m
_	Safe Working Load	240kg
-	Weight	530kg
-	Power Source	Electric

- Push Around Vertical
- Indoor only
- Passes through a standard doorway



SUNBELT RENTALS SUNBELT RENTALS SUNBELT RENTALS 33



AMWP7 - 8100L Working Height 6.7m

Make	Dingli	Platform Area	1m x 0.76m
Model	AM1P7- 8100L	Deck	0.76II
Working Height	6.7m	Extension Safe	
Platform Height	4.7m	Working Load	200kg
		Weight	990kg
Width	0.76m	Power E Source	F1 .
Closed Height	1.99m		Electr
Closed	1.45m		

- Indoor only
- Oil Free

Length



zero emissions





SJ16 Working Height 6.75m

- Indoor only
- A low weight compact electric self propelled mast lift

Make	Skyjack	Platform Area	0.69m x 0.93m
Model	SJ16		0.75111
Working Height	6.75m	Deck Extension	0.51m
neigilt		Safe	
Platform Height	4.75m	Working Load	227kg
		Weight	966kg
Width	0.76m		
Closed Height	1.79m	Power Source	Electric
Closed Length	1.37m		

Alternative Machines Dingli AMWP7-8100L IPAF License 3A



STAR10 Working Height 10m

Haulotte

Hake	Hadiotte
Model	Star10
Working Height	10m
Platform Height	8m
Working Outreach	3m
Width	1m
Closed Height	1.99m
Closed Length	2.7m

Make

Platform Area	0.98m x 0.78m
Safe Working Load	200kg
Weight	2760kg
Power Source	Electric

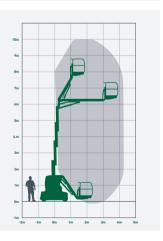
Alternative Machine E33MJ / Toucan 10

Vertical Masts

IPAF License 3B



- Narrow width
- Jib for outreach
- Zero tail-swing



Length

Toucan 10 Working Height 10.1m

Make	JLG	Platform Area	0.7m x 0.9m
Model	Toucan 10E	Deck Extension	3.38m
Working	10.05m		
Height	10.03111	Safe	00//
Platform	8.05m	Working Load	226kg
Height		Weight	3129kg
Width	0.99m	Power	
Closed	1.96m	Source	Electric
Height	1.70111		

Alternative Machine Star 10 & Toucan 12 IPAF License 3B



- Narrow width
- Jib for outreach

2.82m

AC Power cable to platform



E33MJ Working Height 11.98m

JLG

1odel	E33MJ
Vorking leight	11.98m
latform leight	9.98m
Vorking Jutreach	4.42m
Vidth	1.2m
losed leight	1.99m
losed	3.85m

Make

Platform Area	1.1m x 0.7m
Safe Working Load	227kg
Weight	5250kg
Power Source	Electric

rking d	227kg
ight	5250kg
ver irce	Electric

Alternative Machines Star10 / Toucan 12

IPAF License 3B



- Narrow width
- Jib for outreach
- Zero tail-swing



Height Closed

Length

Toucan 12E Plus Working Height 12.75m

Make	JLG	Platform Area	1.05m x 0.7m
Model	Toucan 12E Plus	Safe	
Working Height	12.65m	Working Load	200kg
Platform		Weight	4900kg
Height	10.65m	Power	Electric
Working	6.05m	Source	
Outreach	0.03111		
Width	1.2m		

Alternative Machine	HR12N
IPAF License 3B	




- Narrow width
- Jib for outreach
- Slide bar rear entry

1.99m

3.65m







Length

GS-1932 Working Height 7.8m


Make	Genie	Platform Area	0.74m x 1.63m
Model	GS-1932		1.00111
Working	7.8m	Deck Extension	0.94m
Height		Safe	
Platform Height	5.8m	Working Load	227kg
Width	0.81m	Weight	1503kg
Closed Height	2.11m	Power Source	Electric
Handrails Down	1.75m	Source	

Alternative Machines	1930ES / S1930 / SJ3219 / 0807AC / JLG6RS
IDAE License 2A	



- Solid Non Marking Tyres
- Extending Deck
- Pothole Protection

1.83m



S1930E Working Height 7.71m

Make	JCB
Model	S1930E
Working Height	7.71m
Platform Height	5.71m
Width	0.77m
Closed Height	2.12m
Handrails Down	1.85m
Closed Length	1.78m

	Platform Area	1.64m x 0.77m
_	Deck Extension	0.9m
	Safe Working Load	230kg
	Weight	1696kg
_	Power Source	Electric

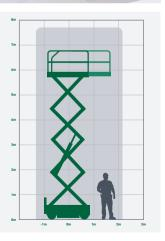
Alternative Machines S1930 / GS1932 / SJ3219 / 0807AC / JLG6RS

Scissor Lifts

IPAF License 3A



- Solid Non Marking Tyres
- Extending Deck
- Pothole Protection



Down Closed

Length

1930ES Working Height 7.72m

Make	JLG	Platform Area	1.59m x 0.64m
Model	1930ES		0.04111
Working	7.72m	Deck Extension	0.91m
Height		Safe	
Platform Height	5.72m	Working Load	230kg
Width	0.76m	Weight	1506kg
Closed Height	2.02m	Power Source	Electric
Handrails	1.59m	Source	

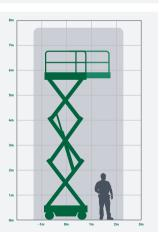
Alternative SJ3219 / GS1932 / Machines 0807AC / S1930E / JLG6RS

IPAF License 3A



- Solid Non Marking Tyres
- Extending Deck
- Pothole Protection

1.87m



SJ3219 Working Height 7.79m


Make	Skyjack	PI
Model	SJ3219	Ar Di
Working Height	7.79m	E
Platform Height	5.79m	Si W La
Width	0.81m	W
Closed Height	1.99m	Po
Handrails Down	1.64m	S
Closed Length	1.78m	

Platform Area	1.63m x 0.66m
Deck Extension	0.91m
Safe Working Load	249kg
Weight	1170kg
Power Source	Electric

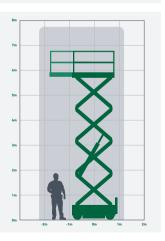
Alternative 1930E / GS1932 / 1932ES / 6RS / 0807AC Machines

Scissor Lifts

IPAF License 3A



- Solid Non Marking Tyres
- Extending Deck
- Pothole Protection



Down Closed

Length

JLG 6RS Working Height 7.79m

Make	JLG	Platform Area	1.82m x 0.69m
Model	6RS		U.07III
Working	7.79m	- Deck Extension	0.71m
Height		Load	230kg
Platform Height	5.79m		
Width	0.81m		1565kg
Closed Height	2.02m	Power Source	Electric
Handrails	1.76m	Source	

Alternative 1930E / GS1932 / 1932ES / Machines SJ3219 / 0807AC

IPAF License 3A



- Solid Non Marking Tyres
- Extending Deck
- Pothole Protection

2.07m



0807 AC Working Height 7.8m

Make	Dingli
Model	0807 AC
Working Height	7.8m
Platform Height	5.8m
Width	0.76m
Closed Height	2.15m
Handrails Down	1.83m
Closed Length	1.86m

_	Platform Area	1.67m x 0.74m	
_	Deck Extension	0.9m	
	Safe Working Load	230kg	
	Weight	1630kg	
	Power Source	Electric	

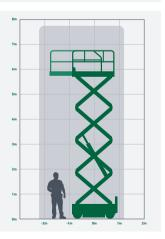
Alternative 1930E / GS1932 / 1932ES / SJ3219 / JLG6RS Machines

Scissor Lifts

IPAF License 3A



- Extending Deck
- Rough Terrain
- Self-levelling Outriggers
- All Electric



Length

2630ES Working Height 9.75m

Make	JLG	Platform Area	2.3m x 0.76m
Model	2630ES		U./0III
Working	9.75m	Deck Extension	0.91m
Height		Safe	227kg
Platform Height	7.75m	Working Load	
Width	0.76m	Weight	2200kg
Closed Height	2.33m	Power Source	Electric
Handrails Down	1.94m	Source	

Alternative SJ3226 / GS2632 / Machines 1008AC / S2632E


IPAF License 3A



- Solid Non Marking Tyres
- Extending Deck
- Pothole Protection

2.3m

Indoor use only



SJ6826 RT Working Height 9.75m

Make	Skyjack	Platform	
Model	SJ6826 RT	Area Deck	
Working Height	9.75m	Safe	
Platform Height	7.75m	Working Load	
Width	1.76m	Weight	
Closed Height	2.38m	Power Source	
Handrails Down	1.61m		
Closed	2.72m		

Alternative Machines GS26D / SJ6832RT

IPAF License 3A

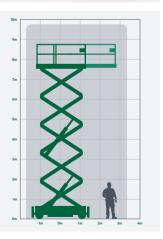
1.5m



- Extending Deck
- Rough Terrain

Length

Self-levelling Outriggers



Height

Down Closed

Length

Handrails

2.33m

1.96m

2.39m

Make	JCB	Platform Area	2.25m x 0.81m
Model	S2632E	Area	U.81M
Working Height	9.92m	Deck Extension Safe	0.9m
Platform Height	7.92m	Working Load	250kg
Width	0.83m	Woight	2100kg

Weight

Power

Source

2180kg

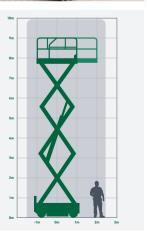
Electric

Alternative	SJ3226 / 2630ES /
Machines	1008AC / S2632E





- Solid Non Marking Tyres
- Extending Deck
- Pothole Protection
- Indoor use only



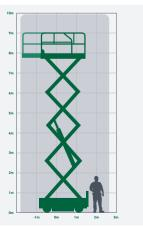
1008 AC Working Height 9.92m

Make	Dingli	Platform Area
Model	1008 AC	
Working Height	10m	Deck Extension
Platform Height	8m	Safe Working Load
Width	0.83m	Weight
Closed Height	2.36m	Power
Handrails Down	2m	Source
Closed Length	2.48m	

Alternative Machine	S2632E / 2630ES
IPAF License 3A	



- Extending Deck
- All Electric
- Indoor use only



SJ6832 RT & RTF Working Height 11.75m

2.72m

Length

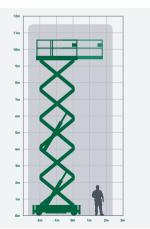
Make	Skyjack	Platform Area	2.44m x 1.42m
Model	SJ6832 RT	Deck	1.42III 1.52m
Working Height	11.75m	Extension Safe	
Platform Height	9.75m	Working Load	454kg
Width	1.76m	Weight	RT 3443kg/
Closed Height	2.51m	vveigili	RTE 3577kg
Handrails Down	1.75m	Power Source	RT Diesel/ RTF
Closed	2.72m	Source	Hybrid

Alternative ES32 / ES3369RT / Machines GS3369RT

IPAF License 3A



- The SJ6832 RTE is a Hybrid unit with 3 Power settings: On – Diesel only Auto - Automatically switches to diesel when battery drops low Off - Electric only
- The SJ6832 RT is a Diesel only model
- Extending Deck
- Rough Terrain
- Self-levelling Outriggers



3246FS Working Height 11.68m


Make	JLG	Platfo
Model	3246ES	Deck
Working Height	11.68m	Exten
		Safe
Platform Height	9.68m	Work Load
Width	1.17m	Weigh
Closed Height	2.36m	Powe
Handrails Down	1.97m	Source
Closed Length	2.5m	

	Platform Area	2.5m x 0.92m
_	Deck Extension	0.9m
	Safe Working Load	318kg
	Weight	2257kg
	Power Source	Electric

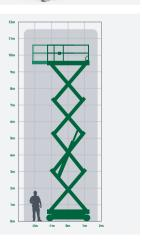
Alternative Machines SJ4632 / GS3246

Scissor Lifts

IPAF License 3A



- Solid Non Marking Tyres
- Extending Deck
- Pothole Protection



Length

Working Height 11.7m

Make	JCB	Platform Area	2.25m x 1.17m
Model	3246E		1.17111
Working	11.7m	Deck Extension	0.9m
Height		Safe	
Platform Height	9.7m	Working Load	320kg
Width	1.18m	Weight	2866kg
Closed	2.48m	Power	
Height		Source	Electric
Handrails Down	1.86m		

Alternative SJ4632 / GS3246 / Machines 3246ES

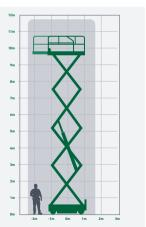
IPAF License 3A



Extending Deck

2.39m

- All Electric
- Solid Non Marking Tyres
- Pothole Protection



SJIII 4632 Working Height 11.75m

Make	Skyjack
Model	SJIII 4632
Working Height	11.75m
Platform Height	9.75m
Width	1.17m
Closed Height	2.24m
Handrails Down	1.88m
Closed Length	2.31m

	Platform Area	2.13m x 1.07m
32	Deck Extension	1.22m
	Safe Working Load	318kg
	Weight	2302kg
	Power	Electric

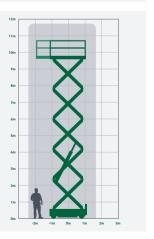
Alternative Machines GS3246 / GS4047

Scissor Lifts

IPAF License 3A



- Solid Non Marking Tyres
- Extending Deck
- Pothole Protection



Down Closed

Length

GS-3246 Working Height 11.75m


Make	Genie	Platform Area	2.26m x 1.15m
Model	GS-3246	Deck	
Working Height	11.75m	Extension	0.91m
rieigni		Safe	
Platform Height	9.75m	Working Load	318kg
Width	1.17m	Weight	2796kg
Closed Height	2.3m	Power Source	Electric
Handrails	1.8m	Source	

Alternative Machines SJ4632 / GS4047 IPAF License 3A



- Solid Non Marking Tyres
- Extending Deck
- Pothole Protection

2.43m



GS-3369 RT Working Height 11.9m

Make	Genie
Model	GS-3369 RT
Working Height	11.9m
Platform Height	9.9m
Width	1.75m
Closed Height	2.59m
Handrails Down	1.92m
Closed Length	3.12m

9	Platform Area	2.79m x 1.6m
9	Deck Extension	1.52m
_	Safe Working Load	454kg
	Mojaht	20/.01/0

n	Loa
m	Wei
'm	Pow Sou
m	

Power Source	Die

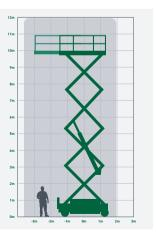
2.79m x 1.6m	
1.52m	
454kg	-
3949kg	

	Load	
-	Weight	3949
	Power Source	Dies

Alternative Machine GS3390RT

IPAF License 3A

- Extending Deck
- Rough Terrain
- Self-levelling Outriggers



1212 AC Working Height 12m

Make	Dingli	Platform Area	2.27m x 1.12m 0.9m
Model	1212 AC		
Working Height	12m	Deck Extension	
		Safe	
Platform Height	10m	Working Load	320kg
Width	1.15m	Weight	3060kg
Closed Height	2.49m	Power Source	Electric
Handrails Down	1.96m	Source	

Alternative Machines	GS4047 / S4046E
IPAF License 3A	



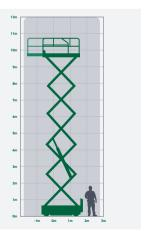
- Extending Deck
- All Electric

Closed

Length

Pothole Protection

2.48m



GS-3390 RT Working Height 11.9m

Make	Genie	Platform Area	5.34m 2 1.83m 2.74m
Model	GS-3390 RT	Deck	
Working Height	12.06m	Extension (Dual)	
Platform Height	10.06m	Safe Working Load	
Width	2.29m	Weight	6890ka
Closed Height	2.71m	Power	Diesel
Handrails Down	2.03m	Source	

Alternative	GS3369RT / GS4390RT /
Machines	SJ8841RT / SJ9241RT

Scissor Lifts

IPAF License 3A



Dual Extending Decks

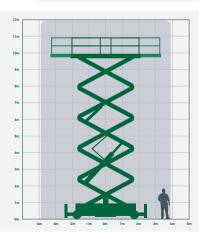
4.88m

Rough Terrain

Closed

Length

Self-levelling Outriggers



Handrails

Down Closed

Length

GS-4047 Working Height 13.89m

Make	Genie	Platform	2.26m x
Model	GS-4047	Area	1.16m
Working Height	13.7m	Extension	0.91m
Platform		Safe Working	350kg
Height	11.7m	Load	
Width	1.19m	Weight	3260kg
Closed Height	2.54m	Power	Electric
		Source	

Alternative Machine	S4046
IPAF License 3A	




- Solid Non Marking Tyres
- Extending Deck
- Pothole Protection

1.95m

2.48m

Indoor Use Only



S4046E Working Height 13.9m

Make	JCB
Model	S4046E
Working Height	13.9m
Platform Height	11.9m
Width	1.18m
Closed Height	2.6m
Handrails Down	1.98m
Closed Length	2.39m

Platform Area	2.25m x 1.15m
Deck Extension	0.9m
Safe Working Load	320kg
Weight	3070kg
Power	Electric


Alternative Machines GS4047 / M4069

Scissor Lifts

IPAF License 3A



- Solid Non Marking Tyres
- Extending Deck
- Pothole Protection
- Indoor Use Only



Height

Width

Closed

Height

Down

Closed

Length

Handrails

M4069 / 4069LE Working Height 14.19m

1.75m

2.83m

2.04m

3.07m

Alternative Machines GS4047 / S4046E IPAF License 3A


Make Platform 2.92m x JI G Area 1.65m Model M4069 Deck 0.91m Working Extension 14.19m Height Safe Platform 12.19m

Working 360ka Load Weight 5700kg 4069 LE Electric/ Power Source M4069

Hybrid



- Solid Non Marking Tyres
- Extending Deck

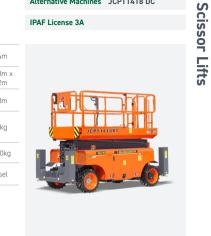


JCPT1418 RT Working Height 14.30m


Make	Dingli	Closed Lenath	3.84m	
Model	JCPT1418 RT	Platform	2.88m x	
Working Height	14.30m	Deck	1.52m 1.43m	
Platform Height	12.30m	Extension Safe	2/21	
Width	1.76m	Working Load	363kg	
Closed Height	2.74m	Weight	5050kg	
Handrails	1.97m	Power	Diesel	

Alternative Machines JCPT1418 DC

IPAF License 3A



- Extending Deck
- Rough Terrain
- Self-levelling Outriggers



Down Closed

Length

JCPT1418 DC Working Height 14.30m

Alternative Machines	JCPT1418 RT
IPAF License 3A	


Make	Dingli	Platform Area	2.88m x 1.52m
Model	JCPT1418 DC	Deck	1.43m
Working Height	14.30m	Extension Safe	
Platform Height	12.30m	Working Load	363kg
Width	1.76m	Weight	5150kg
Closed Height	2.74m	Power Source	Electric
Handrails	1.97m		



Extending Deck

3.84m

- Rough Terrain
- Self-levelling Outriggers
- All Electric

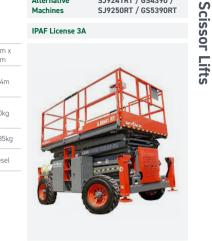


SJ8841 RT Working Height 14.32m

Make	Skyjack	Platform Area	3.4m 1.7m
Model	SJ8841 RT	Deck	
Working Height	14.32m	Extension (Dual)	2.44
Platform Height	12.32m	Safe Working Load	680k
Width	2.21m	Weight	4935
Closed Height	2.9m	Power	Dies
Handrails Down	2.22m	Source	

Alternative SJ9241RT / GS4390 / Machines SJ9250RT / GS5390RT

IPAF License 3A



Dual Extending Decks


3.53m

Rough Terrain

Closed

Length

Self-levelling Outriggers



Make Model Working Height Platform Height Width Closed

Height

Down Closed

Length

Handrails

SJ9241 RT Working Height 14.5m

Skyjack	Platform	4.21m x
SJ9241	Area	1.88m
RT	Deck Extension	3.06m
14.5m	(Dual)	3.00111
12.5m	Safe Working Load	681kg
2.34m	Weight	6715kg

Power

Source

Diesel

Alternative Machines SJ8841 / SJ9250

IPAF License 3A




Dual Extending Decks

2.84m

1.98m

4.47m

- Rough Terrain
- Self-levelling Outriggers



GS-4390 RT Working Height 14.75m

Make	Genie	Platform Area	3.98m x 1.83m
Model	GS-4390 RT	Deck	
Working Height	15.11m	Extension (Dual)	3.37m
Platform Height	13.11m	Safe Working Load	680kg
Width	2.34m	Weight	7323kg
Closed Height	2.93m	Power	Diesel
Handrails Down	2.25m	Source	

Alternative SJ9250RT / GS5390RT Machines

Scissor Lifts

IPAF License 3A



Dual Extending Decks


4.88m

Rough Terrain

Closed

Length

Self-levelling Outriggers



Down Closed

Length

JCPT1612 DC Working Height 15.7m

Make	Dingli	Platform	2.64m x
Model	JCPT1612	Area	1.12m
	DC	Deck Extension	0.9m
Working Height	15.7m	Safe	250kg
Platform Height	13.7m	Working Load	
Width	1.25m	Weight	3360kg
Closed Height	2.62m	Power Source	Electric
Handrails	2.00m		

Alternative Machines	S4550E
IPAF License 3A	




Extending Deck

2.09m

2.84m

- All Electric
- Indoor Use Only
- Pothole Protection



S4550E Working Height 15.8m

Make	JCB
Model	S4550E
Working Height	15.8m
Platform Height	13.8m
Width	1.25m
Closed Height	2.6m
Handrails Down	2.2m
Closed Length	2.76m


Platform Area	2.25m x 0.81m
Deck Extension	0.9m
Safe Working Load	227kg
Weight	3366kg
Power Source	Electric
	Area Deck Extension Safe Working Load Weight Power

Alternative Machines JCPT1612 DC

IPAF License 3A



- Solid Non Marking Tyres
- Extending Deck
- Pothole Protection
- Indoor Use Only



GS4655

Working Height 15.95m

Alternative Machines S4550E IPAF License 3A


Make	Genie	Handrails Down
Model	GS4655	
Indoor	15.05	Closed Length
Working Height	15.95m	Platform Area
Outdoor Working Height	8.55m	Deck Extension (Dual)
Indoor Platform Height	13.95m	Safe Working
Outdoor Platform Height	6.55m	Weight
Width	1.4m	Power Source
Closed	2.77m	

1.98m	zero emissions electric
3.11m	
2.84m x 1.35m	Geni 65-4655
1.22m	Sign.
350kg	
3701kg	and the second
Electric	
	0

- Extending Deck
- All Electric

Height

Indoor and Outdoor Use



SJ9250 RT Working Height 17.2m


Make	Skyjack	Platforr Area
Model	SJ9250 RT	Deck
Working Height	17.2m	Extension (Dual)
Platform Height	15.2m	Safe Working Load
Width	2.34m	Weight
Closed Height	3.17m	Power
Handrails Down	2.29m	Source
Closed Length	4.47m	

	Platform Area	4.27m x 1.88m
_	Deck Extension (Dual)	3.04m
	Safe Working Load	680kg
_	Weight	6895kg
	Power	Diesel


Alternative	Machine	GS5390RT

Scissor Lifts

IPAF License 3A



- Dual Extending Decks
- Rough Terrain
- Self-levelling Outriggers



JCPT1823 RTB Working Height 18m

Alternative Machine GS5390RT

IPAF License 3A


Make	Dingli
Model	JCPT1823 RTB
Working Height	18m
Platform Height	16m
Width	2.27m
Closed Height	3.19m
Handrails Down	2.49m
Closed	4.88m

Length

Area 1. Deck Extension 2 (Dual) Safe	.98m x .83m
Extension 2 (Dual)	.59m
Working 6 Load	80kg
Gross Weight 8	590kg
Power D Source D	liesel



- Dual Extending Decks
- Rough Terrain
- Self-levelling Outriggers

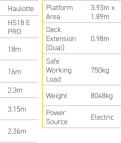



HS18 E PR0 Working Height 18m

Make	Haulotte
Model	HS18 E PR0
Working Height	18m
Platform Height	16m
Width	2.3m
Closed Height	3.15m
Handrails Down	2.36m
Closed Length	4.4m


Alternative Machine	JCP11823 R1B	
IPAF License 3A		

Scissor Lifts





- Dual Extending Decks
- Rough Terrain
- Self-levelling Outriggers



GS5390 RT Working Height 18.15m

3.98m x

1.83m

3.38m

680kg

7515kg

Diesel

Alternative Machine JCPT1823 RTB IPAF License 3A


Make	Genie	Platform Area
Model	GS5390 RT	Deck
Working Height	18.15m	Extension (Dual)
Platform Height	16.15m	Safe Working Load
Width	2.34m	Gross
Closed	3.15m	Weight
Height	3.13111	Power
Handrails Down	2.47m	Source
Closed	4.88m	



- Dual Extending Decks
- Rough Terrain

Length

Self-levelling Outriggers



SJ9664 RT Working Height 21.51m

Make	Skyjack	Platform Size
Model	SJ9664 RT	Deck
Working Height	21.51m	Extension (Dual)
Platform Height	19.51m	Safe Working Load
Width	2.44m	Weight
Closed Height	3.61m	Power
Handrails Down	2.77m	Source
Closed	4.57m	

Alternative Machine JCPT2223 DC

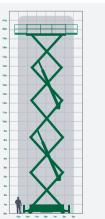
IPAF License 3A



- Dual Extending Decks
- Rough Terrain

Length

Self-levelling Outriggers




JCPT2223 DC Working Height 22m


Make	Dingli	Closed Length	4.95m
Model	JCPT2223 DC	Platform	4.59m x 2.25m
Working Height	22m	Deck	2.70m
Platform Height	20m	Extension Safe	
Width	2.46m	Working Load	750kg
Closed Height	3.86m	Weight	13400kg
Handrails Down	3m	Power Source	Electric

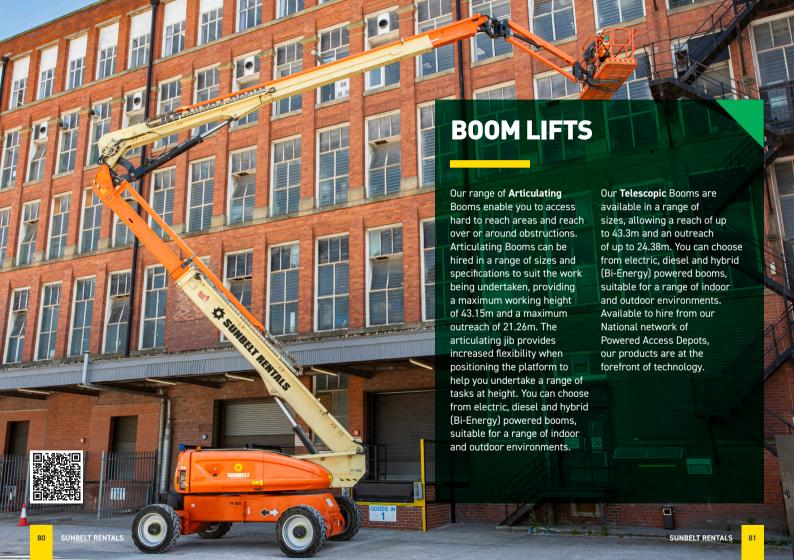
Alternative Machine SJ9664 RT IPAF License 3A



- Extending Deck
- Rough Terrain
- Self-levelling Outriggers
- All Electric







Z-30/20N RJ Working Height 10.89m

Alternative Machines E300AJP / HR12N IPAF License 3B

Make	Genie	Platform Area	1.17m x 0.76m
Model	Z-30	Safe	0.70111
Working Height	10.89m	Working Load	227kg
Platform Height	8.89m	Weight	6605kg
Working Outreach	6.25m	Power Source	Electric
Width	1.19m		
Closed	200		



- Narrow Width
- Jib For Outreach

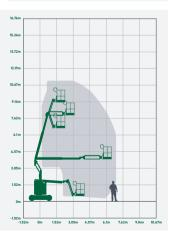
2m

5.31m

Height Closed

Length

Zero Tail-swing



E300AJP Working Height 10.97m

JI G

Platform

		A
Model	F300AJP	Area
Model	LOUGAST	Safe
Working Height	10.97m	Workir Load
Platform Height	8.97m	Weigh
Working Outreach	6.12m	Power Source
Width	1.22m	
Closed Height	2.01m	
Closed	5.74m	

Make

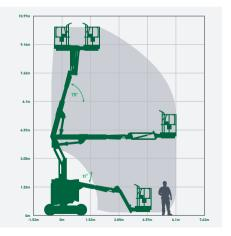
Length

Alternative Machines Z30/20 RJ / HR12N

IPAF License 3B



- Narrow Width
- Jib For Outreach
- Zero Tail-swing



Height Closed

Length

HR12N Working Height 12.2m

Make	Niftylift	Platform Area	1.1m x 0.65m
Model	HR12N	Safe	U.65M
Working Height	12.2m	Working Load	200kg
Platform Height	10.2m	Weight	3435kg
Working Outreach	6.1m	Power Source	Hybrid
Width	1.5m		



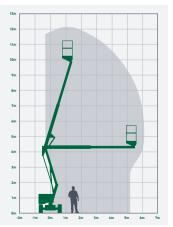
Alternative Machines Z34/22N / E400AJPN

IPAF License 3B

- Lightweight
- Narrow Articulating Boom
- Secondary Guarding Option
- Diesel Only Models Also Available

1.9m

4.1m



340AJ Working Height 12.33m

Make	JLG
Model	340AJ
Working Height	12.33m
Platform Height	10.33m
Working Outreach	6.06m
Width	1.93m
Closed Height	2m
Closed Length	5.52m

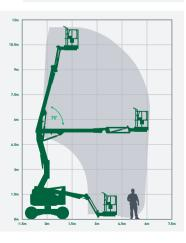
IPAF License

Alternative Machines HR12N

e	JLG	Platform Area	1.52m x 0.76m	
el	340AJ	Safe		
king ht	12.33m	Working Load	230kg	
form ht	10.33m	Weight	4400kg	
king each	6.06m	Power Source	Diesel	
lo.	1.0200			



- Rough Terrain
- Articulated Boom with Jib
- Secondary Guarding Option



1.42m x

0.76m

227ka

5178ka

Electric

Platform

Working

Area

Safe

Load

Weight

Power

Source

01543 364121 enquiries@sunbeltrentals.co.uk sunbeltrentals.co.uk

Z-34/22N

zero emissions electric

Alternative Machines HR15 / E400AJPN

IPAF License 3B

- Articulated Boom With Jib
- Secondary Guarding Option



E400AJPN Working Height 14.19m

Make	JLG	Platform Area
Model	E400AJPN	Safe
Working Height	14.19m	Working Load
Platform Height	12.19m	Weight
Working Outreach	6.83m	Power Source
Width	1.5m	
Closed Height	1.97m	

6.71m

Alternative 240N / HR15 / Machines E450AJ / Z45FE

IPAF License 3B

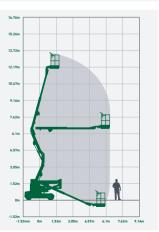


- Articulating Boom With Jib
- Zero Tail-swing

Closed

Length

Secondary Guarding Option



Height Closed

Length

HR15N Working Height 15.5m

1.99m

6.4m

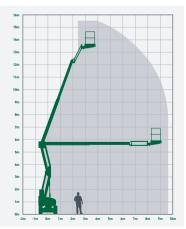
Make	Niftylift	Platform	1.5m x 0.8m
Model	HR15N	Area	U.8M
Working Height	15.5m	Safe Working Load	225kg
Platform Height	13.5m	Weight	7250kg
Working Outreach	9.7m	Power Source	Hybrid
Width	1.5m		



Alternative Machines E450AJ / Z45FE

IPAF License 3B

- Narrow Articulating Boom With Jib
- Secondary Guarding Option



450AJWorking Height 15.72m

Make	JLG	
Model	450AJ	H
Working Height	15.72m	l
Platform Height	13.72m	
Working Outreach	7.62m	
Width	2.35m	
Closed Height	2.27m	
Closed Length	6.58m	

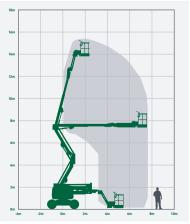
Platform Area	1.83m x 0.76m
Safe Working Load	249kg
Weight	6418kg
Power	Diesel

Alternative N	1achines	Z45 /	HR15N
---------------	----------	-------	-------

IPAF License 3B



- Diesel Articulating Boom With Jib
- Secondary Guarding Option



SUNBELT RENTALS

SUNBELT RENTALS

Height Closed

Length

E450AJ Working Height 15.72m

Make	JLG	Platform Area	1.52m x 0.76m
Model	E450AJ	Safe	U./0III
Working Height	15.72m	Working Load	226kg
Platform Height	13.72m	Weight	6531kg
Working Outreach	7.24m	Power Source	Electric
Width	1.75m		

Alternative HR15 / Z45FE / HR17 Machines

IPAF License 3B

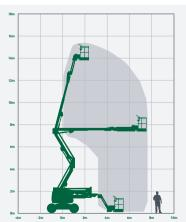


Articulating Boom With Jib

2.01m

6.45m

Secondary Guarding Option



Z-45 XC Working Height 15.86m

Make	Genie	ŀ
Model	Z-45 XC	A
Working Height	15.86m	\ \ L
Platform Height	13.86m	١
Working Outreach	7.55m	F
Width	2.29m	
Closed Height	2.25m	
Closed Length	6.65m	

-	Platform Area	1.83m x 0.76m
-	Safe Working Load	454kg
	Weight	7421kg
	Power Source	Diesel

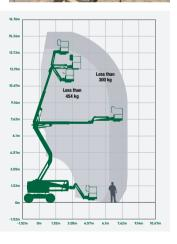
Alternative Machines Z-45 FE

IPAF License 3B




Boom Lifts

- Articulating Boom With Jib
- Secondary Guarding Option
- Increased SWL



Length

Platform	1.83m x
Area	0.76m
Safe Working	227kg
Load	
Weight	6515kg
Power Source	Diesel



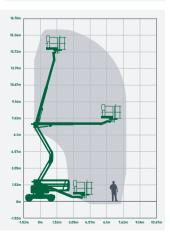
Alternative Machines 450AJ / HR15

IPAF License 3B

Articulating Boom With Jib

6.65m

- Secondary Guarding Option
- Rough Terrain



Z-45 FEWorking Height 15.92m

Genie

Model	Z-45 FE
Working Height	15.92m
Platform Height	13.92m
Working Outreach	6.94m
Width	2.29m
Closed Height	2.29m
Closed Length	6.11m

Make

_	Platform Area	1.83m x 0.76m
	Safe Working Load	300kg
	Weight	6559kg

13.92m	Weight	6559k
6.94m	Power Source	Hybrid
2.29m		
2.29m		

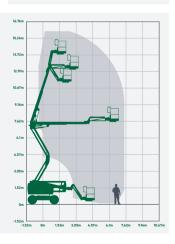
Alternative HR15 / E450AJ / HR17 Machines

Boom Lifts

IPAF License 3B



- Rough Terrain
- Articulating Boom With Jib
- Secondary Guarding Option



92

460SJ Working Height 16.09m

Make	JLG	Platform Area	0.76m x 1.83m
Model	460SJ		1.03111
Working Height	16.09m	Safe Working Load	270kg
Platform Height	14.09m	Weight	7850kg
Working Outreach	12.34m	Power Source	Diesel
Width	2.31m		



Alternative Machines S65 / 660SJ

IPAF License 3B

 Telescopic Boom With Jib

2.39m

8.84m

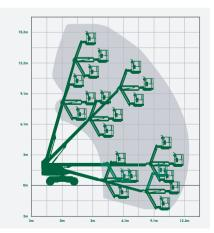
01543 364121 | enquiries@sunbeltrentals.co.uk | sunbeltrentals.co.uk

Closed

Height Closed

Length

- Secondary **Guarding Option**
- Rough Terrain



HR17N Working Height 17m

Niftylift

Platform

Workina Load Weight

Power

Source

Area

Safe

1.5m x

0.8m

225kg

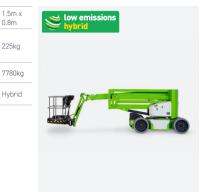
Hybrid

Model	HR17N
Working Height	17m
Platform Height	15m
Working Outreach	9.7m
Width	1.5m
Closed Height	1.99m
Closed Length	6.4m

Make

Alternative Machine 510AJ

IPAF License 3B



- Narrow Articulating Boom With Jib
- Secondary Guarding Option



Outreach

Width

Closed

Height Closed

Length

510AJ Working Height 17.81m

2.26m

2.3m

7.68m

Make	JLG	Platform Area Safe Working Load	1.83m x
4odel	510AJ		0.76m
Vorking Height	17.81m		230kg
Platform Height	15.81m	Weight	7650kg
Vorking	9.48m	Power	Diesel

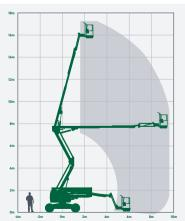
Source



Alternative Machines HR17 / Z51

IPAF License 3B

- Articulating Boom With Jib
- Secondary Guarding Option
- Rough Terrain



7-60 FE Working Height 20.16m

Genie

		Area
Model	Z-60 FE	Alea
Working Height	20.16m	Safe Working Load
Platform Height	18.16m	Weight
Working Outreach	11.15m	Power Source
Width	2.49m	
Closed Height	2.54m	
Closed Length	8.15m	

Make

Platform Area	1.83m x 0.76m
Safe Working Load	227kg
Weight	7300kg
Power	l ludoni d

Hybrid

_	hybrid

Boom Lifts

Alternative Machine HR21

> Inw emissions

IPAF License 3B

- Rough Terrain
- Articulating Boom With Jib
- Secondary Guarding Option



Z-60/34

Width

Closed

Height Closed

Length

Source

Working Height 20.39m

2.46m

2.69m

8.15m

Alternative Machines 600AJ / HR21

IPAF License 3B

- Articulating Boom With Jib
- Secondary Guarding Option
- Rough Terrain



600AJ Working Height 20.46m

Platform

Working

Area

Safe

Load

Weight


Power

Source

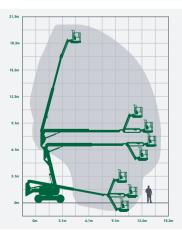
Make	JLG
Model	600AJ
Working Height	20.46m
Platform Height	18.46m
Working Outreach	12.75m
Width	2.49m
Closed Height	2.57m
Closed Length	8.82m

Alternative Machines	Z60 / Z62 / HR21

IPAF License 3B



- Articulating Boom With Jib
- Secondary Guarding Option
- Rough Terrain



Width

Closed

Height

Closed

Length

HR21 4X4 Working Height 20.8m

2.27m

2.18m

6.62m


Niftylift	Platform	1.8m x
HR21 4X4		0.8m
20.8m		250kg
18.8m	Weight	6680kg
13m	Power Source	Hybrid
	HR21 4X4 20.8m	HR21 4X4 20.8m

low emissi hybrid	ons
	6

Alternative Machine Z60FE

IPAF License 3B

- Narrow Articulating Boom With Jib
- Secondary Guarding Option
- Diesel Only Models Also Available



Z62/40 Working Height 20.87m

Make	Genie	Platform Area	1.83n 0.76n
Model	Z62/40		U. / OII
Working Height	20.87m	Safe Working Load	227k
Platform Height	18.87m	Weight	1029
Working Outreach	12.42m	Power Source	Diese
Width	2.49m		
Closed	25/20		

2.54m

9.25m


Height

Closed

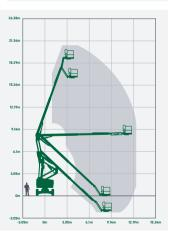
Length

Alternative Machines HR21 / Z60 / 600AJ

IPAF License 3B



- Articulating Boom With Jib
- Secondary Guarding Option
- Rough Terrain



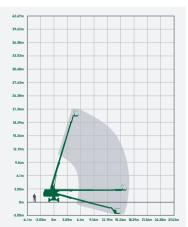
S-65 Working Height 21.8m

Make	Genie	Closed Length	9.42m
Model	S-65	Platform	1.83m x
Working Height	21.8m	Area	0.76m
Platform Height	19.8m	Safe Working Load	227kg
Working Outreach	17.1m	Weight	10449kg
Width	2.49m	Power Source	Diesel
Closed Height	2.72m		

Alternative Machine	660SJ
IPAF License 3B	



- Telescopic Boom With Jib
- Secondary Guarding Option
- Rough Terrain



660SJ Working Height 22.02m

Make	JLG	Area
Model	660SJ	
Working Height	22.02m	Safe Working Load
Platform Height	20.02m	Weight
Working Outreach	17.4m	Power Source
Width	2.49m	
Closed Height	2.5m	
Closed	10.70m	

10.79m


Length

Alternative Machine S65	
IPAF License 3B	

Diatform 2.44m x 0.91m 249kg 13282kg Diesel



- Telescopic Boom With Jib
- Secondary Guarding Option
- Rough Terrain



Height Closed

Length

Z80/60 Working Height 26.2m

1.83m x 0.76m

17237kg Diesel

Alternative Machine	800AJ
IPAF License 3B	

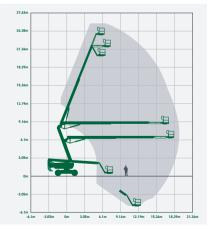
Make	Genie	Platforr Area
Model	Z80/60	
Working Height	26.2m	Safe Working Load
Platform Height	24.2m	Weight
Working Outreach	18.3m	Power Source
Width	2.49m	

3m

11.3m



- Articulated Boom
 With Jib
- Secondary Guarding Option
- Rough Terrain



800AJ Working Height 26.46m

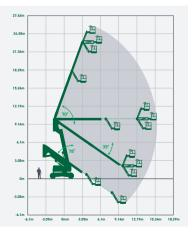
Make	JLG	P
Model	800AJ	A
Working Height	26.38m	S V L
Platform Height	24.38m	٧
Working Outreach	15.74m	P S
Width	2.49m	
Closed Height	3m	
Closed Length	11.12m	

Platform Area	2.49m x 0.91m
Safe Working Load	230kg
Weight	15600kg
Power	Diesel

Alternative Machine	Z80 / HR28
IPAF License 3B	



- Articulated Boom With Jib
- Secondary Guarding Option
- Rough Terrain



Width Closed

Height Closed

Length

S-85 Working Height 27.7m

Make	Genie	Platform	1.83m x 0.76m
Model	S-85	Area Safe	U./OIII
Working Height	27.9m	Working Load	227kg
Platform Height	25.9m	Weight	17236kg
Working Outreach	23.3m	Power Source	Diesel
Width	2.25m		

Alternative Machine	860SJ
IPAF License 3B	

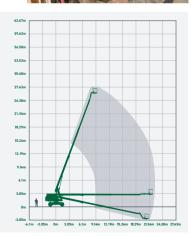


 Telescopic Boom With Jib

2.8m

12.2m

- Secondary Guarding Option
- Rough Terrain



HR28 4x4 Working Height 28m

Niftylift

Make

Length

Platform

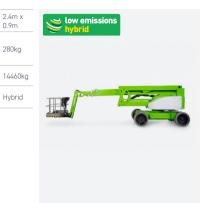
0.9m

Model	HR28 4x4	Area
Model	111/20 4/4	Safe
Working Height	28m	Working Load
Platform Height	26m	Weight
Working Outreach	19m	Power Source
Width	2.49m	
Closed Height	2.7m	
Closed	0.28m	

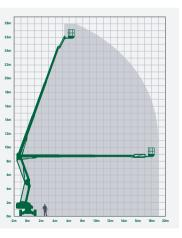
9.28m

Alternative Machines Z80 / 800AJ

IPAF License 3B



- Narrow Articulating Boom With Jib
- Secondary Guarding Option
- Diesel Only Models Also Available



Height Closed

Length

860SJ Working Height 28.21m

Alternative Machine	S85
IPAF License 3B	

Make	JLG	Platform Area	2.44m x 0.91m
Model	860SJ	J	0.91111
Working Height	28.21m	Safe Working Load	230kg
Platform Height	26.21m	Weight	16732kg
Working Outreach	22.86m	Power Source	Diesel
Width	2.49m		



Telescopic Boom With Jib

3.05m

12.19m

- Secondary Guarding Option
- Rough Terrain



S-125 Working Height 40.15m

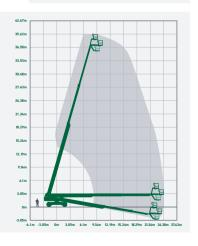
Make	Genie	Closed Height	3.07m
Model	S-125		
Working	Closed Length		14.25m
Height		Platform	2.44m x
Platform	38.15m	Area	0.91m
Height		Safe Working Load	227kg
Working Outreach	24.38m		
Width (Axles	s 2.49m Weight	Weight	20248kg
Retracted)		Power	Disease
Width		Source	Diesel
(Axles 3.35m Extended)			

Alternative 1250AJP / 1350SJP / Machines ZX-135

IPAF License 3B



- Telescopic Boom With Jib
- Secondary Guarding Option
- Rough Terrain



1250AJP Working Height 40.3m


Make	JLG	Closed Height	3.05m
Model	1250AJP	Closed	
Working	40.3m	Length	14.48m
Height		Platform	2.44m x
Platform	38.3m	Area	0.91m
Height		Safe	
Working Outreach	19.9m	Working Load	230kg
Width (Axles	2.49m	Weight	21000kg
Retracted)		Power	
Width		Source	Diesel
(Axles	3.81m		

osed eight	3.05m	
osed ngth	14.48m	
atform ea	2.44m x 0.91m	
ife orking iad	230kg	
eight	21000kg	
ower	Diesel	

 Articulated Boom With Jib

Extended)

- Secondary Guarding Option
- Rough Terrain



Alternative Machines Z135 / ZX135

IPAF License 3B



ZX-135 Working Height 43.15m

Make	Genie	Closed Height	3.09m
Model	ZX-135	Closed	
Working	43.15m	Length	12.93m
Height		Platform	1.83m x
Platform Height	41.15m	Area	0.76m
пеідпі		Safe	
Working Outreach	21.26m	Working Load	272kg
Width (Axles	2.49m	Weight	21092kg
Retracted)	etracted)	Power	
Width	5.03m	Source	Diesel

Alternative Machine	1350SJ
---------------------	--------


IPAF License 3B



 Articulated Boom With Jib

Extended)

- Secondary Guarding Option
- Rough Terrain



1350SJP Working Height 43.3m

Make	JLG	Clo Hei
Model	1350SJP	
Working Height	43.3m	Clo
Platform Height	41.3m	Pla Are
Working Outreach	25.03m	Saf Wo Loa
Width (Axles Retracted)	2.49m	We
Width	2.01	Pov Sou
(Axles	3.81m	

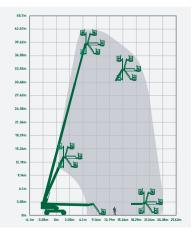
Extended)


Closed Height	3.05m
Closed Length	14.89m
Platform Area	2.44m x 0.91m
Safe Working Load	230kg
Weight	20400kg
Power Source	Diesel

Alternative Machine	ZX135
IPAF License 3B	



- Telescopic Boom With Jib
- Secondary Guarding Option
- Rough Terrain







TD120T Working Height 12.2m

Make	Niftylift	Closed Length	3.95m	
Model	odel TD120T			
Working 12.2m Height		Platform Area	1.1m x 0.65m	
		Safe		
Platform Height	10.2m	Working Load	200kg	
Working Outreach	6.1m	Weight	1890kg	

Model	TD120T				
	101201	Platform	1.1m x	12m	
Working	12.2m	Area	0.65m		
Height		Safe		11m	H
Platform	10.2m	Working	200kg	10m	L
Height	10.2111	Load			
Working	6.1m	Weight	1890kg	9m	⊢
Outreach	0.1111	weignt	167UKY	8m	
Closed		Power	11.00.00		
Width	1.1m	Source	Hybrid	7m	
Full				6m	L
Working	3.55m				
Width				5m	Н
Closed				4m	L
Height	1.9m				
ricigiit				3m	

IPAF License 1B

low emissions hybrid

TD150T Working Height 14.7m

Make	Niftylift	Closed Lenath
Model	TD150T	Platforr
Working Height	14.7m	Area
Platform Height	12.7m	Safe Working Load
Working Outreach	7.55m	Weight
Closed Width	1.4m	Power Source
Full Working Width	3.8m	
Closed		

Height

_	Closed Length	4.7m
	Platform Area	1.4m x 0.7m
	Safe Working Load	225kg
	Weight	2025kg
	Power	Hybrid

m m						
		T				
m		Ψ				
m		1				+
m		/				
m						
m -	_/					Н
m	1					Н
m -					T	1
m		9			_7	
m	1					
m						
m	M					
m				1		
m	不			7		
-2m -1m	Om	lm 2m	3m -	km 5m	6m	7m 8r

Tracked Access

IPAF License 1B



Lightlift 15.70

ITUIT 15.7U	IP/
king Height 15 4m	

Make	Hinowa
Model	Lightlift 15.70
Working Height	15.4m
Platform Height	17.4m
Working Outreach	6.6m
Closed Width	0.78m
Full Working Width	2.8m x 2.8m

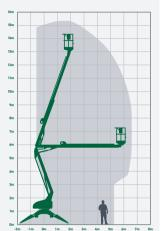
1.990m

Closed

Height

Closed ength	4.02m
Platform irea	1.33m x 0.69m
afe Vorking .oad	230kg
Veight	1950kg
ower Source	Diesel/ Plug-in electric

PAF License 1B



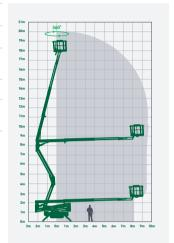
Lightlift 20.10 Working Height 20.1m

Make	Hinowa
Model	Lightlift 20.10
Working Height	20.1m
Platform Height	18.1m
Working Outreach	9.7m .
Closed Width	0.795m
Full Working Width	2.922m x 2.925m
Closed Height	1.998m

_	Closed Length	5.01m
_	Platform Area	1.33m x 0.69m
_	Safe Working Load	230kg
_	Weight	2840kg

vveigne	204010
Power Source	Diesel, Plug-ir electri

IPAF License 1B



Tracked Access



Lightlift 17.75	
Working Height 17.0)6m

Make	Hinowa
Model	Lightlift 17.75
Working Height	17.06m
Platform Height	15.06m
Working Outreach	7.5m
Closed Width	0.79m
Full Working Width	2.884m x 2.869m
Closed Height	1.98m

01543 364121 enquiries@sunbeltrentals.co.uk sunbeltrentals.co.uk

Closed Length	4.529m
Platform Area	1.33m x 0.69m
Safe Working Load	230kg
Weight	2230kg
Power Source	Diesel/ Plug-in electric

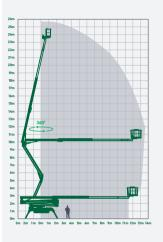
IPAF License 1B




Lightlift 26.14 Working Height 25.7m

Make	Hinowa
Model	LightLift 26.14
Working Height	25.7m
Platform Height	23.7m
Working Outreach	13.6m
Closed Width	0.99m
Full Working Width	5.351m x 3.978m (varied)

	Closed Height	1.981m
_	Closed Length	6.347m
	Platform Area	1.33m x 0.69m
	Safe Working Load	230kg
	Weight	4365kg
	Power Source	Diesel/ Plug-in electric





ACCESSORIES

Our range of ancillary products will miximise efficiency, platform workspace, and safety when working at height.

Additional equipment available to hire:

- PPE
- EQSS OverWatch
- Access and telemetry control
- Secondary guarding and intelligent secondary guarding
- Material handing attachments
- On board generators
- Transformers and leads
- Wheel covers and nappies
- Spark arrestors and chalwyn valve
- Earth bonding



PRIMARY POWERED **ACCESS DEPOTS**

BARNSTAPI F

Fishleigh Rock, Umberleigh EX37 9DX 01769 560359

SouthWestPA@sunbeltrentals.co.uk

BELEAST

16 Michelin Road, Newtonabbev, Belfast BT36 4PT 0330 678 0813

belfast@sunbeltrentals.co.uk

BIRMINGHAM

100 Spring Road, Spon Lane Industrial Estate. Smethwick, Birmingham B66 1PE

0121 525 2711

midlands@sunbeltrentals.co.uk

BRIDGEND

1 George Thomas Avenue, Brynmenyn Industrial Estate, Brynmenyn, Bridgend CF32 9SQ 01656 725300

bridgendpoweredaccess@sunbeltrentals.co.uk

COLNBROOK

Waterman House, Colnbrook Bv Pass. Colnbrook, SI 3 0FT 020 850 78111

sunbeltlondontemp@sunbeltrentals.co.uk

Clondalkin Industrial Estate, 5B Besser Drive, Ballymanaggin, Dublin D22 K6Y4 00353 (0)14138620

dublin@sunbeltrentals.ie

EXETER

Mushroom Road, Hill Barton Business Park. Clyst St Mary, Exeter EX5 1DR 01793 826126

SouthWestPA@sunbeltrentals.co.uk

FAREHAM

01793 826126

SouthWestPA@sunbeltrentals.co.uk

KILMARNOCK

Holmguarry Road, Kilmarnock KA1 4DA 01563 528721

kilmarnockpoweredaccess@sunbeltrentals.co.uk

MAIDSTONE

Burial Ground Lane, Tovil, Maidstone, ME15 6RJ 020 850 78111

sunbeltlondontemp@sunbeltrentals.co.uk

MANCHESTER

Unit 2. Rugby Business Park, Gorse Street. Chadderton, Oldham OL9 9RJ 01617963399

northwest@sunbeltrentals.co.uk

MILTON KEYNES

2 Bridgeturn Avenue, Off Old Wolverton Road. Old Wolverton, Milton Keynes MK12 5QL 01908 579985

miltonkevnespa@sunbeltrentals.co.uk

NORWICH

Unit A Old Hall Road, Norwich NR4 6FS 01603 456636

norwichplanttools@sunbeltrentals.co.uk

NOTTINGHAM

10 Bull Close Road, Lenton Industrial Estate. Nottingham NG7 2UI 0115 958 0085 nottinghampoweredaccess@sunbeltrentals.co.uk

ROTHERHAM

Unit B1 Swinton Bridge Industrial Estate. Whitelea Road, Swinton S64 8BH 01709 588890 rotherhampa@sunbeltrentals.co.uk

STOCKTON

Lockheed Close, Preston Farm Industrial Estate. Stockton-on-Tees TS18 3SE 01642 608573 northeast@sunbeltrentals.co.uk

SWINDON

Speedfields Park, Newgate Lane, Fareham P014 1TS Radway Road, Britannia Business Park,

Swindon SN3 4ND 01793 826126

SouthWestPA@sunbeltrentals.co.uk

WHITEHAVEN

Red Lonning Industrial Estate, Hensingham, Whitehaven CA28 6SJ 01946 64613 whitehavenplanttools@sunbeltrentals.co.uk

KILMARNOCK WHITEHAVEN STOCKTON 6 ROTHERHAM DUBLIN 🍎 MANCHESTER NOTTINGHAM 6 NORWICH 6 BIRMINGHAM MILTON KEYNES **BRIDGEND** BARNSTAPLE

Primary Powered Access

Depots

01543 364121 | enquiries@sunbeltrentals.co.uk | sunbeltrentals.co.uk

PROVIDING RENTAL **EQUIPMENT MANAGED SOLUTIONS INTO EVERY MARKET AND SECTOR**

SCAN TO VIEW OUR POWERED ACCESS





Plant

The widest range of plant including the latest stage v and battery powered machines in the UK



Plant Attachments

The sole UK distributor for several of the world's leading attachment manufacturers



Powered Access

The combined height and reach of our equipment can transport vou safely over 50,000 metres



Lifting

Our solutions have been used on 7/10 of the tallest buildings in the UK



Energy

From fuel saving cleaner energy solutions to the latest stage v generators, we have a temporary power solution for every site.



Tools

From battery powered hand tools to compressors, compactors and cleaning equipment we offer a wide range of tool hire that's local to you



Industrial

On your site to meet the demands where every second counts



Utilities

The UK's largest specialist Utility hire company



Safety & Communications

Knowledgeable and experienced specialists in this field



Barriers & Fencing Crowd control and perimeter

security solutions



Survey

Industry-leading supplier of land survey and precision measurement technologies



Test & Monitoring

Europe's leading test equipment specialists since 1996



Non-Mech

Essentials for every site; fencing, barriers, trenching, ground protection, vehicle and pedestrian control solutions



Climate Control

Economical and efficient temperature control and HVAC solutions



Accommodation

24/7/365 call out facility covering 20,000 items on fleet



Trakway

Award winning engineered access and ground protection



Traffic Management

24/7 national coverage with operations covered by QEHSS accreditations



Liahtina

The UK's largest fleet of stateof-the-art tower lights, including a wide range of solar, hybrid and plua-in options.

Rental Products and Managed

Solutions



Rail

We support the Network Rail and Transport for London infrastructure



Hoists

We hold over 10km of mast sections, enough to scale London's Shard building over 32 times



Formwork & Falsework

We are the exclusive hire supplier of MEVA products in the UK



Training

Dedicated Health and Safety training to qualify our own people and our customer's people



Film & TV

From cameras, grip and lighting to backlot infrastructure



Flooring Solutions

Floor care and maintenance equipment to prepare, clean and maintain any floor, any size, anywhere

